



SMART OFFICE [premium furniture]



Metal texture is an important feature of industry. Today, with the development of scientific and technological means, the appearance of metal products in the appearance is no longer a thousand miles away. It is based on this psychological advantage that metal is widely used in furniture products, and the characteristics of the material itself give her unparalleled plasticity.











Coluxure is a Premium Wooden Furniture Mfg. brand by **E-Plast Industries LLP**, Ahmedabad. E-Plast Industries LLP was founded in the year 2011 by Mr. Mohan Varsani and the company is now a key player in the fabrication and furniture industry.

At Coluxure we aim to manufacture and promote good customized designs, which include comfort, strength, durability, visual satisfaction, functional & structural logic. Our catalog offers a wide range of sizes and material options. We can customize our designs to meet specific requirements or work with architects and interior designers to develop furniture for a specific project.

We use high-quality hardware & Material source from reputed manufacturers. Our comprehensive and innovative range of designs and production capability can meet the furniture requirements for varied types and scales of projects from Homes Including Modular Kitchens and Offices to Schools, Colleges, Hotels, and Public Institutions.

Our Strength

We have a well-equipped facility of the latest German machines like Panel Saw, Post form, Spindle Molder, Through Feed & CNC Machine for Modular Furniture in our 20,000 Sq. Ft. Workshop with a team of 30–40 well trained & skilled craftsmen. Our products are available in our company showroom spread over 4500 sq. ft. at Gota, Ahmedabad. Our real strength is our team, about 75 professionals in our factory and 12 personalities in Sales & other departments, who passionately work for the company to meet our targets.





Material and Technical Specification for Modular Home Furniture

MDF	asis, green, action tessa-17 mm thick and in drawer and wardrobe back 6mm.	
Ply	citizen industry iso MR Grade semi water proof 17 mm for home furniture.	
Particle board	18 mm thick, action tessa, asis shirdi industry, sai decor.	
Adhesive	fevicol, euro, royaltouch d3 grade used.	
Hot melt glue	jowat, kelibrate Germany base used for fixing edge bend by through feed edge bender.	
Laminate	we calculate rate for matt laminate of sunmica, aicamica, merino, sundek, and, green, antique. (if texture or high gloss laminate used, rate of furniture will be as per different laminate cost).	
Glass	4 mm modiguard, asai transparent glass or frosting based.	
Edge bend	1mm rehau, German based company.	
Hardware	lock, auto hinges, telescopic channel of ebco/enox/rajvansi or equivalent.	
Kitchen	for waterproof ply rates will be extra, per s.ft	
Basket	we calculated s.s. basket in 202 premium quality nikal plated/if s.s. basket in 304 then rate will be extra.	
Channel	used hettich, German based company.	
Auto hinges	calculated sober, if soft closed then 350/pc extra.	
S.S. basket	nickel coated 202 grade 3-5 mm wire used in making stainless steel basket.	
Handle	as per company standard design are available $(4",6",8")$ as per shutter size if customer want different design supplied by own then we deduct the handle amount $(60/pc)$.	
Aluminum G handle	in profile, if regular finish is used, then rate of handle profile per running ft. will be extra.	
Glass	4 mm modiguard, akai transparent glass or frosting based calculated, on design work rate will be extra as per selection.	
Shutter	will be counted in matt finish, if high gloss then 100/s.ft. extra.	
Premium accessories	premium kitchen accessories rate will be as per price list (finesse, ebco, enox, hettich, haffale).	







N20 LINNMON SERIES premium furniture

CAREFUL DESIGN, UNIQUE INGENUITY




of scientific and technological means, the appearance of metal products in the appearance is no longer a thousand miles away. It is based on this psychological advantage that metal is widely used in furniture products, and the characteristics of the material itself give her unparalleled plasticity.



director/executive table





Supu is the bright color of this series of products, abandoning the deliberate shape carving, without the gorgeous and fascinating color, and the introverted elegance and style revealing, it is completely suitable for the successful people who taste the meaning of life.

STEEL FOOT / STEEL FRAME





workstation





Metal texture is an important feature of industry. Today, with the development of scientific and technological means, the appearance of metal products in the appearance is no longer a thousand miles away. It is based on this psychological advantage that metal is widely used in furniture products, and the characteristics of the material itself give her unparalleled plasticity.

STEEL FOOT / STEEL FRAME











Coluxure Modular Furniture

workstation





Workmanship, simple and concise, all accessories have been carefully selected to ensure the quality of the upper and high quality, is the crystallization and essence of excellent technology, we have a solid position in this industry, we understand the development trend of products.



STEEL FOOT / STEEL FRAME



workstation





MODEL: N20

Metal texture is an important feature of industry. Today, with the development of scientific and technological means, the appearance of metal products in the appearance is no longer a thousand miles away. It is based on this psychological advantage that metal is widely used in furniture products, and the characteristics of the material itself give her unparalleled plasticity.

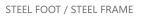
STEEL FOOT / STEEL FRAME



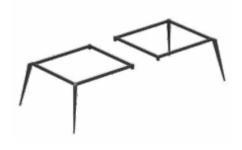












Workmanship, simple and concise, all accessories have been carefully selected to ensure the quality of the upper and high quality, is the crystallization and essence of excellent technology, we have a solid position in this industry, we understand the development trend of products.

MODEL: N20



workstation





table & storage







LINNMON SERIES

Each of our production steps combines the latest science and technology with the manufacturing process. This ensures that the quality of the product is constantly improved.



STEEL FOOT / STEEL FRAME





conference table





Supu is the bright color of this series of products, abandoning the deliberate shape carving, without the gorgeous and fascinating color, and the introverted elegance and style revealing, it is completely suitable for the successful people who taste the meaning of life.

STEEL FOOT / STEEL FRAME





Coluxure Modular Furniture

conference table



Finely-detailed workmanship, strict shaping and appropriate embellishment, fully expresses the grand nobility with graceful overall color designs and hugeand steady shaping.



STEEL FOOT / STEEL FRAME





N30 VEJMON SERIES premjum

CAREFUL DESIGN, UNIQUE INGENUITY



of scientific and technological means, the appearance of metal products in the appearance is no longer a thousand miles away. It is based on this psychological advantage that metal is widely used in furniture products, and the characteristics of the material itself give her unparalleled plasticity.









MODEL: N30

Metal texture is an important feature of industry. Today, with the development of scientific and technological means, the appearance of metal products in the appearance is no longer a thousand miles away. It is based on this psychological advantage that metal is widely used in furniture products, and the characteristics of the material itself give her unparalleled plasticity.



STEEL FOOT / ST	EEL FRAME
White	



Metal texture is an important feature of industry. Today, with the development of scientific and technological means, the appearance of metal products in the appearance is no longer a thousand miles away. It is based on this psychological advantage that metal is widely used in furniture products, and the characteristics of the material itself give her unparalleled plasticity.



STEEL FOOT / STEEL FRAME

MODEL: N30











workstation





Metal texture is an important feature of industry. Today, with the development of scientific and technological means, the appearance of metal products in the appearance is no longer a thousand miles away. It is based on this psychological advantage that metal is widely used in furniture products, and the characteristics of the material itself give her unparalleled plasticity.



STEEL FOOT / STEEL FRAME







MODEL: N30

Metal texture is an important feature of industry. Today, with the development of scientific and technological means, the appearance of metal products in the appearance is no longer a thousand miles away. It is based on this psychological advantage that metal is widely used in furniture products, and the characteristics of the material itself give her unparalleled plasticity.

STEEL FOOT / STEEL FRAME








Metal texture is an important feature of industry. Today, with the development of scientific and technological means, the appearance of metal products in the appearance is no longer a thousand miles away. It is based on this psychological advantage that metal is widely used in furniture products, and the characteristics of the material itself give her unparalleled plasticity.

MODEL: N30

















Finely-detailed workmanship, strict shaping and appropriate embellishment, fully expresses the grand nobility with graceful overall color designs and hugeand steady shaping.



STEEL FOOT / STEEL FRAME









Everyone has a style of pursuit, but style needs to be explored and discovered. As long as creativity and design, style can show personality and taste.

STEEL FOOT /	STEEL FRAME
White	







Supu is the bright color of this series of products, abandoning the deliberate shape carving, without the gorgeous and fascinating color, and the introverted elegance and style revealing, it is completely suitable for the successful people who taste the meaning of life.

STEEL FOOT / STEEL FRAME











N50 FABOM SERIES premium furniture

CAREFUL DESIGN, UNIQUE INGENUITY




of scientific and technological means, the appearance of metal products in the appearance is no longer a thousand miles away. It is based on this psychological advantage that metal is widely used in furniture products, and the characteristics of the material itself give her unparalleled plasticity.

















MODEL: N50

Finely-detailed workmanship, strict shaping and appropriate embellishment,fully expresses the grand nobility with graceful overall color designs and hugeand steady shaping.

STEEL FOOT / STEEL FRAME












workstation







Finely-detailed workmanship, strict shaping and appropriate embellishment, fully expresses the grand nobility with graceful overall color designs and hugeand steady shaping.




STEEL FOOT / STEEL FRAME









MODEL: N50

STEEL FOOT / STEEL FRAME









STEEL FOOT / STEEL FRAME



White



Finely-detailed workmanship, strict shaping and appropriate embellishment, fully expresses the grand nobility with graceful overall color designs and hugeand steady shaping.

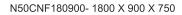
MODEL: N50

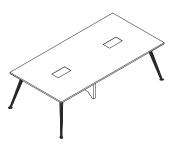




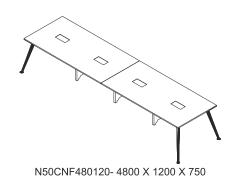
conference & workstation

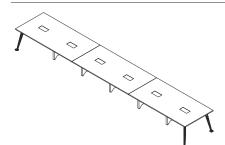






N50CNF240120- 2400 X 1200 X 750





N30CNF720120- 7200 X 1200 X 750

700 X 300

900MM W/S GLASS SCREEN-1

700 X 300

900MM W/S SOFT BOARD SCREEN-1 850 X 300

1050MM W/S GLASS SCREEN-2

850 X 300

1050MM W/S SOFT BOARD SCREEN-2 1000 X 300

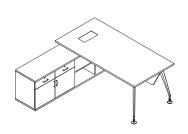
1200MM & 1500MM W/S GLASS SCREEN-3

1000 X 300

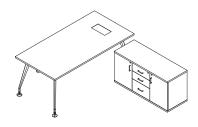
1200MM & 1500MM W/S SOFT BOARD SCREEN-3



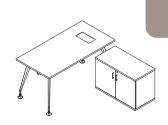
table & storage



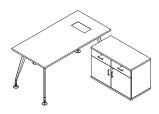
N30DS180180-1 LH-1800 X 1800 X 750 N30DS180180-1 RH-1800 X 1800 X 750



N30DS180210-2-1800 X 2100 X 750



N30MS150165-1-1500 X 1650 X 750



N30MS150165-2-1500 X 1650 X 750



N30OT180900-1800 X 900 X 750 N30OT150750-1500 X 750 X 750 N30OT120600-1200 X 600 X 750



N30CR120675-1200 X 450 X 650



N30LST120675-1200 X 450 X 650



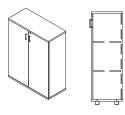
N30LST900675-900 X 450 X 650



N30LST900675-2D-900 X 450 X 650



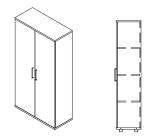
N303DPED2B1F- 400 X 450 X 650



N30MST900120- 900 X 400 X 1200



N50MST120120- 1200 X 400 X 1200



N30FST900180- 900 X 400 X 1800



N30OHU900600- 900 X 400 X 600



N30OHU120600- 1200 X 400 X 600





CAREFUL DESIGN, UNIQUE INGENUITY

N550 SERIES premium furniture



of scientific and technological means, the appearance of metal products in the appearance is no longer a thousand miles away. It is based on this psychological advantage that metal is widely used in furniture products, and the characteristics of the material itself give her unparalleled plasticity.





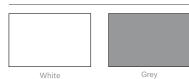


MODEL: N550

Metal texture is an important feature of industry. Today, with the development of scientific and technological means, the appearance of metal products in the appearance is no longer a thousand miles away. It is based on this psychological advantage that metal is widely used in furniture products, and the characteristics of the material itself give her unparalleled plasticity.




STEEL FOOT / STEEL FRAME





STEEL FOOT / STEEL FRAME





Supu is the bright color of this series of products, abandoning the deliberate shape carving, without the gorgeous and fascinating color, and the introverted elegance and style revealing, it is completely suitable for the successful people who taste the meaning of life.

MODEL: N550















Finely-detailed workmanship, strict shaping and appropriate embellishment, fully expresses the grand nobility with graceful overall color designs and hugeand steady shaping.




STEEL FOOT / STEEL FRAME











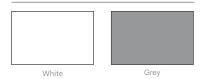




Metal texture is an important feature of industry. Today, with the development of scientific and technological means, the appearance of metal products in the appearance is no longer a thousand miles away. It is based on this psychological advantage that metal is widely used in furniture products, and the characteristics of the material itself give her unparalleled plasticity.



STEEL FOOT / STEEL FRAME







MODEL: N550

Metal texture is an important feature of industry. Today, with the development of scientific and technological means, the appearance of metal products in the appearance is no longer a thousand miles away. It is based on this psychological advantage that metal is widely used in furniture products, and the characteristics of the material itself give her unparalleled plasticity.

STEEL FOOT / STEEL FRAME



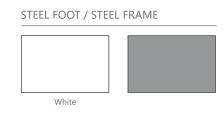












Supu is the bright color of this series of products, abandoning the deliberate shape carving, without the gorgeous and fascinating color, and the introverted elegance and style revealing, it is completely suitable for the successful people who taste the meaning of life.

MODEL: N550







Metal texture is an important feature of industry. Today, with the development of scientific and technological means, the appearance of metal products in the appearance is no longer a thousand miles away. It is based on this psychological advantage that metal is widely used in furniture products, and the characteristics of the material itself give her unparalleled plasticity.




STEEL FOOT / STEEL FRAME











Each of our production steps combines the latest science and technology with the manufacturing process. This ensures that the quality of the product is constantly improved.

STEEL FOOT / STEEL FRAME





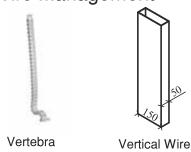




fabric shades for screens



Wire Management



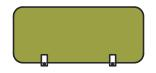


Switch Mounting Provision On Raceway For Workstation



customization options

Screen Options



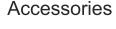
Studs Fabric/Glass



33mm Partition Screen Soft Board & White Board



33mm Partition Screen Soft Board





CPU Trolly



CPU Stand Hanging



Foot Rest



Metal Keyboard Try-1 Without Mousepad



Metal Keyboard Try-2 With Mousepad



Monitor Single Arm



6M Popup Box



8M Popup Box



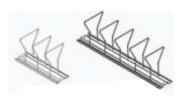
Electric Box 300mm & 400mm



USB Charger With Cable Organiser



Table Mat



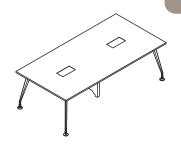
File Holder



conference & workstation



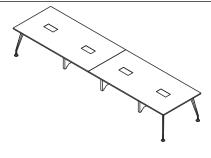


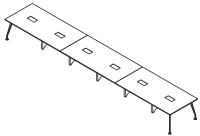


N30SMT105- 1050 X 1050 X 750

N30CNF180900- 1800 X 900 X 750

N30CNF240120- 2400 X 1200 X 750





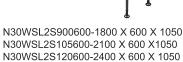


N30CNF480120- 4800 X 1200 X 750

N30CNF720120- 7200 X 1200 X 750

N30WSL1S900600-900 X 600 X 1050 N30WSL1S105600-1050 X 600 X1050 N30WSL1S120600-1200 X 600 X 1050



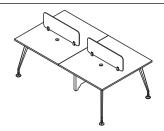




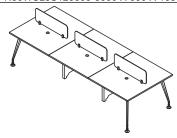
N30WSL3S900600-2700 X 600 X 1050 N30WSL3S105600-3150 X 600 X1050 N30WSL3S120600-3600 X 600 X 1050



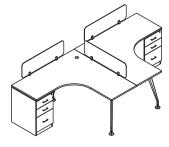
N30WSLS1S900120-900 X 1200 X 1050 N30WSLS1S105120-1050 X 1200 X1050 N30WSLS1S120120-1200 X 1200 X 1050



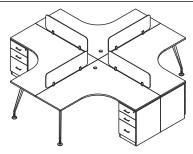
N30WSLS2S900120-1800 X 1200 X 1050 N30WSLS2S105120-2100 X 1200 X1050 N30WSLS2S120120-2400 X 1200 X 1050



N30WSLS3S900120-2700 X 1200 X 1050 N30WSLS3S105120-3150 X 1200 X1050 N30WSLS3S120120-3600 X 1200 X 1050



N30L2WS300150-3000 X 1500 X1050



N30L3WS300300-3000 X 3000 X1050

700 X 300

900MM W/S **GLASS SCREEN-1**

700 X 300

900MM W/S SOFT BOARD SCREEN-1 850 X 300

1050MM W/S **GLASS SCREEN-2**

850 X 300

1050MM W/S

1000 X 300

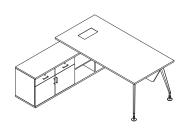
1200MM & 1500MM W/S **GLASS SCREEN-3**

1000 X 300

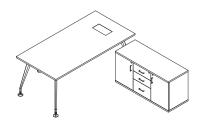
1200MM & 1500MM W/S SOFT BOARD SCREEN-2 SOFT BOARD SCREEN-3




table & storage



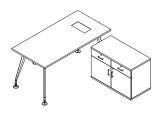
N30DS180180-1 LH-1800 X 1800 X 750 N30DS180180-1 RH-1800 X 1800 X 750



N30DS180210-2-1800 X 2100 X 750



N30MS150165-1-1500 X 1650 X 750



N30MS150165-2-1500 X 1650 X 750



N30OT180900-1800 X 900 X 750 N30OT150750-1500 X 750 X 750 N30OT120600-1200 X 600 X 750



N30CR120675-1200 X 450 X 650



N30LST120675-1200 X 450 X 650



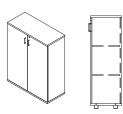
N30LST900675-900 X 450 X 650



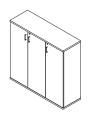
N30LST900675-2D-900 X 450 X 650




N303DPED2B1F- 400 X 450 X 650



N30MST900120- 900 X 400 X 1200



N50MST120120- 1200 X 400 X 1200



N30FST900180- 900 X 400 X 1800



N30OHU900600- 900 X 400 X 600



N30OHU120600- 1200 X 400 X 600



director/executive table


























N60 SMART SERIES premium furniture

Work Better



of scientific and technological means, the appearance of metal products in the appearance is no longer a thousand miles away. It is based on this psychological advantage that metal is widely used in furniture products, and the characteristics of the material itself give her unparalleled plasticity.













Smart60 work better


A 60mm partition based workstation system that adapts to any layout. Its immaculate post caps make it a designer's delight. Decorous and systematic bays build a professional and engaging workplace.



KEY FEATURES

- Slide-on tiles to ensure perfect alignment
- Offers choice of 60mm
- Large range of components to suit every need & design
- Die-casted chrome finish caps

STRUCTURE AND CABLE MANAGEMENT



- Robust structure
- Anodised and powder coated aluminium frame
- Excellent wire management with raceway at multiple levels







Smart Sixty offers perfected modularity, high functionality and an aesthetically pristine workstation solution for the modern office environment.

An all aluminium structure offered in both anodize and powder-coat finish, with separate 9mm tiles above and below the work surface allows to package the environment with infinite combinations of material, color and finish.

A removable flush mounted raceway design and the individually removable tiles pave the way for maximum wire management in all axes is a unique proprietary feature of this elegant system.







CONFIGURATIONS

The Smart Sixty range is available in an array of configurations to suit every workspace environment.

Linear



Single Linear



4 Person back to back







Curvilinear



L Shape



+ Shape

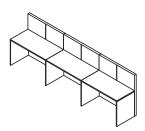




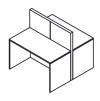
N60WSL1S900600-900 X 600 X 1200 N60WSL1S105600-1050 X 600 X 1200 N60WSL1S120600-1200 X 600 X 1200 N60WSL1S135600-1350 X 600 X 1200 N60WSL1S150600-1500 X 600 X 1200



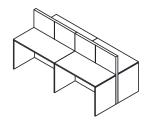
N60WSL2S900600-900 X 600 X 1200 N60WSL2S105600-1050 X 600 X 1200 N60WSL2S120600-1200 X 600 X 1200 N60WSL2S135600-1350 X 600 X 1200 N60WSL2S150600-1500 X 600 X 1200



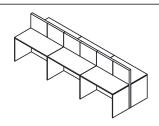
N60WSL3S900600-900 X 600 X 1200 N60WSL3S105600-1050 X 600 X 1200 N60WSL3S120600-1200 X 600 X 1200 N60WSL3S135600-1350 X 600 X 1200 N60WSL3S150600-1500 X 600 X 1200



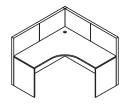
N60WSLS2S900600-900 X 600 X 1200 N60WSLS2S105600-1050 X 600 X 1200 N60WSLS2S120600-1200 X 600 X 1200 N60WSLS2S135600-1350 X 600 X 1200 N60WSLS2S150600-1500 X 600 X 1200



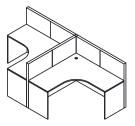
N60WSLS4S900600-900 X 600 X 1200 N60WSLS4S105600-1050 X 600 X 1200 N60WSLS4S120600-1200 X 600 X 1200 N60WSLS4S135600-1350 X 600 X 1200 N60WSLS4S150600-1500 X 600 X 1200



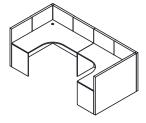
N60WSLS6S900600-900 X 600 X 1200 N60WSLS6S105600-1050 X 600 X 1200 N60WSLS6S120600-1200 X 600 X 1200 N60WSLS6S135600-1350 X 600 X 1200 N60WSLS6S150600-1500 X 600 X 1200



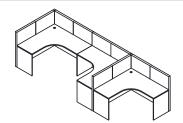
N60L1WS120120-1200 X 1200 X 1200 N60L1WS135135-1350 X 1350 X 1200 N60L1WS150120-1500 X 1200 X 1200 N60L1WS150135-1500 X 1350 X 1200 N60L1WS150150-1500 X 1500 X 1200



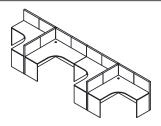
N60L2WSA120120-1200 X 1200 X 1200 N60L2WSA135135-1350 X 1350 X 1200 N60L2WSA150120-1500 X 1200 X 1200 N60L2WSA150135-1500 X 1350 X 1200 N60L2WSA150150-1500 X 1500 X 1200



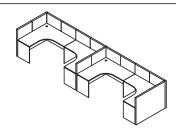
N60L2WSB120120-1200 X 1200 X 1200 N60L2WSB135135-1350 X 1350 X 1200 N60L2WSB150120-1500 X 1200 X 1200 N60L2WSB150135-1500 X 1350 X 1200 N60L2WSB150150-1500 X 1500 X 1200



N60L3WS120120-1200 X 1200 X 1200 N60L3WS135135-1350 X 1350 X 1200 N60L3WS150120-1500 X 1200 X 1200 N60L3WS150135-1500 X 1350 X 1200 N60L3WS150150-1500 X 1500 X 1200

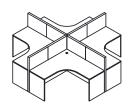


N60L4WSA120120-1200 X 1200 X 1200 N60L4WSA135135-1350 X 1350 X 1200 N60L4WSA150120-1500 X 1200 X 1200 N60L4WSA150135-1500 X 1350 X 1200 N60L4WSA150150-1500 X 1500 X 1200

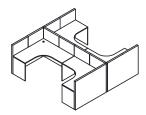


N60L4WSB120120-1200 X 1200 X 1200 N60L4WSB135135-1350 X 1350 X 1200 N60L4WSB150120-1500 X 1200 X 1200 N60L4WSB150135-1500 X 1350 X 1200 N60L4WSB150150-1500 X 1500 X 1200

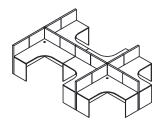




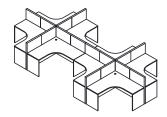
N60L4SWSA120120-1200 X 1200 X 1200 N60L4SWSA135135-1350 X 1350 X 1200 N60L4SWSA150120-1500 X 1200 X 1200 N60L4SWSA150135-1500 X 1350 X 1200 N60L4SWSA150150-1500 X 1500 X 1200



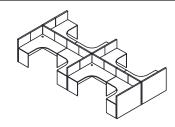
N60L4SWSB120120-1200 X 1200 X 1200 N60L4SWSB135135-1350 X 1350 X 1200 N60L4SWSB150120-1500 X 1200 X 1200 N60L4SWSB150135-1500 X 1350 X 1200 N60L4SWSB150150-1500 X 1500 X 1200



N60L6SWS120120-1200 X 1200 X 1200 N60L6SWS135135-1350 X 1350 X 1200 N60L6SWS150120-1500 X 1200 X 1200 N60L6SWS150135-1500 X 1350 X 1200 N60L6SWS150150-1500 X 1500 X 1200



N60L8SWSA120120-1200 X 1200 X 1200 N60L8SWSA135135-1350 X 1350 X 1200 N60L8SWSA150120-1500 X 1200 X 1200 N60L8SWSA150135-1500 X 1350 X 1200 N60L8SWSA150150-1500 X 1500 X 1200



N60L8SWSB120120-1200 X 1200 X 1200 N60L8SWSB135135-1350 X 1350 X 1200 N60L8SWSB150120-1500 X 1200 X 1200 N60L8SWSB150135-1500 X 1350 X 1200 N60L8SWSB150150-1500 X 1500 X 1200



CPU Trolly



Metal Keyboard Try-1 Without Mousepad



6M Popup Box



USB Charger With Cable Organiser



CPU Stand Hanging



Metal Keyboard Try-2 With Mousepad



8M Popup Box



Table Mat



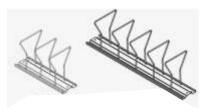
Foot Rest



Monitor Single Arm



Electric Box 300mm & 400mm





File Holder



features and specifications

Table Tops







Postform



Bullnose

Tile Finish Options

Partical Board or MDF



Laminated - Pre and Post

Fabric



Plain



Pinu



Magnetic

Marker



Plain



Magnetic

Glass



Plain



Frosted



Glass Marker

Gable End Option

Wooden



Straight Gable End



Curved Gable End

Metal



Leg 50 x 50



features and specifications

Wire Management



Maintenance Friendly & Easy Installation



At Skirting



Above Table



Below Table

Frame

Post Caps



Round Spine + Main Spine 60mm



Return Spine 60mm + Main Spine 60mm



Anodized or Powder Coated Connector Caps

Two Module



Height: 960mm



Height: 1080mm



Height: 1200mm



Height: 1320mm

Three Module



Height: 1440mm



Height: 1560mm



Height: 1680mm
























conference table










Smart60 work better

A 60mm partition based workstation system that adapts to any layout. Its immaculate post caps make it a designer's delight. Decorous and systematic bays build a professional and engaging workplace.



OUR CERTIFICATION



WE ARE ISO 9001:2015, 14001:2015, 45001:2018, 50001:2018 **GREENGUARD** COMPLIANCE, **BIFMA** LEVEL 1 2 & 3 **CERTIFIED COMPANY** WE WORKS IN A SYSTEMATIC WAY



























Coluxure Advantages.



ease for & luxury life...



Quick Shipment Dispatch of products within minimum days of order







Best Prices Economical and affordable



Contemporary Design Modern and innovative design that evolves out of your need



Highly Modular Easily expandable & adjustable.



Sturdy and Solid A result of high quality raw materials and intelligent engineering



Easy Installation Quickest modular furniture to install



Flexible Form Change, rearrange, recreate your home space, as you wish



Best Investment Best value for your money




Wire Management built in electrical and wiring solutions



SOME OF OUR CLIENTS























































































REFER OUR OTHER CATALOGUES





Kitchen Furniture Catalog



Office Furniture Catalog



Home Furniture Catalog



Instute Furniture Catalog

- WE BELONGS TO **KAKA GROUP** OF COMPANY —























Showroom
Eplast Industries LLP
Coluxure Modular Furniture
Verai Estate, Before Gota Muktidham AMC,
Gota-Jagatpur Road, Gota, Ahmedabad-382481
GUJARAT, INDIA.













